

Total Population

				Growth
	2010	2020	2025	Rate ¹
Norris	813	848	869	0.49%
Pickens County	119,224	129,347	134,734	0.82%
Upstate SC	1,362,073	1,534,241	1,622,166	1.12%
South Carolina	4,625,364	5,282,232	5,629,430	1.28%

¹ Projected annual growth rate 2020-2025

Households & Families

	2010	2020	2025
Total Households	326	341	350
Total Families	232	244	249
Average HH Size	2.49	2.49	2.48

Population by Age

	2010	2020	2025
Under 5	5.9%	5.3%	5.3%
5 to 9	7.0%	6.0%	5.6%
10 to 14	7.3%	6.4%	6.4%
15 to 24	11.8%	11.1%	10.7%
25 to 34	10.4%	12.3%	11.2%
35 to 44	16.0%	10.7%	11.3%
45 to 54	15.7%	14.7%	13.1%
55 to 64	9.6%	15.3%	15.0%
65+	16.2%	18.4%	21.6%

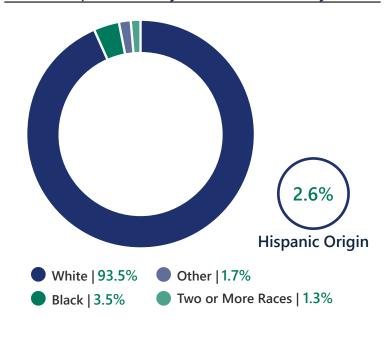




Age







2020 Employment by Industry

Agriculture/Mining | 0.9%

Construction | 3.4%

Manufacturing | 15.4%

Wholesale Trade | 3.1%

Retail Trade | 12.5%

Transportation/Utilities | 8.8%

Information | 0.0%

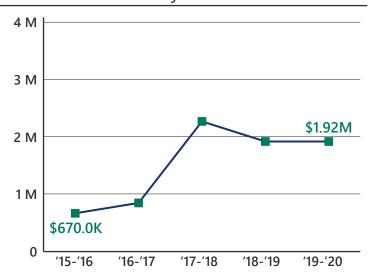
Finance/Insurance/Real Estate | 4.0%

Services | **49.3**%

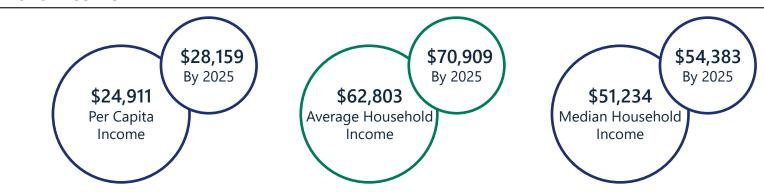
Public Administration | 2.6%

Employed Population, Age 16+ | 351 people or 90.0%

Gross Retail Sales By Fiscal Year



2020 Income



2020 Educational Attainment, Age 25+



83.9%)
High School
Diploma or Higher





Alliance Pickens

A. Ray Farley, II, CEcD, *Executive Director* 864.898.1500 www.alliancepickens.com



Appalachian Council of Governments 30 Century Circle, Greenville, SC 29607

864.242.9733 www.scacog.org



Town of Norris 100 E. Jamison Street, Norris, SC 29667 864.639.2033 www.townofnorris.org